

In this summer vacation, we have planned some holiday homework such as activities, worksheets, and many more for children to enhance his/her learning skills in a fun filled way and to ensure that they will continue the learning process within the security of their homes. Please make sure that your child keeps in touch with reading, writing and practicing school work.

IMPORTANT TIPS FOR PARENTS AND STUDENTS

- > It's SUMMER TIME again. Time for strengthening family bond, tying threads of family tree, sharing joys and sorrows, having a good time together. Do shower your love and care on people you meet and get loads of blessings in return.
- > Follow a routine.
- > Start your day with yoga and exercises.
- > Eat healthy and nutritious food.
- > Help your family in household work.
- > Enjoy indoor games.
- > Take good care of your health and hygiene. Avoid heavy and oily food and increase intake of fresh fruits and water to keep yourself well hydrated and energetic.
- ➤ Use Holiday Homework as an opportunity to spend quality time together. Let your child take the lead and use his/ her imagination, creativity and knowledge to do the assigned task. The role of the parent is to be a facilitator and guide to steer the child in the right direction. He/ She will find his own destination. Original work of students will receive greater recognition and appreciation.

This way, you can make vacation more interesting and meaningful. We are certain that you will cooperate with us always in endeavour. I thank you all for your support. STAY HEALTHY STAY SAFE.

Note:

- Make your ward complete the holiday homework as marks will be assigned for that.
- All the homework should be done in three in one Notebook.
- All Activity work should be done in Activity file.
- Subject wise homework has been mentioned below:

ENGLISH

- * Write A-Z (5 times), a-z (5 times)
- * Paste pictures of 'a' vowel sound words in your Activity file and also write the words.
- * Complete the worksheets attached below.
- * Enhance your reading ability.
- * Learn Myself (5 lines)

MATHS

- Forward counting 1 to 10 2 pages
- Backward counting 10 to 1 2 pages
- Write After, Before and Between Numbers (1-10) 2 pages
- Make colourful shapes and paste in your Activity file by using waste materials, (Star, Triangle, Rectangle, Square and Circle)
- Complete the worksheets attached below.

हिन्दी

- क से ढ तक लिखें, (5 पेज)
- क से ढ व्यंजन के चित्र अपनी क्रियाकलाप पत्रिका में चिपकाए।
- नीचे दी गई कार्य पत्रिकाओ को पूरा करे।
- गायत्री मंत्र का उच्चारण करे।

Activities

- Do yoga daily also click pictures of you doing yoga and paste the pictures on A4 size sheet with Yoga Aasana name. (For Yoga day)
- Adopt a plant and plant it by yourself and water it daily and paste the pictures of it on A4 size sheet.
- Make one dish (without using fire) with the help of your parents and paste the pictures on A4 size sheet.
- Do one fun Activity with your father and paste the pictures on A4 size sheets. (For Father's day)
- All these A4sheets should be compiled together and make a folder with label of [Fun Activities done by (Student's Name)].

CELEBRATE FATHER'S DAY ON 15TH JUNE 2025

My Special Day with DAD "Father's Day Sunday, 16th June 2025" "My dad is so special, he is strong and smart, that is why I love him so with all my little heart!! Father's Day is celebrated to make PAPA feel special. He gets all the attention and loads of pampering. Discuss with the child all the wonderful things and hard work that their father's do for them. Encourage the child to arrange something special for their dad. They can also organize a small celebration. You can be more adventurous and cook up something yummy for your dad. Click pictures of the whole process and the bond between father and child. "Happy Father's Day!!"

FUN ACTIVITY WITH

DAD:- MAKE FRUIT

CUSTARD

Ingredients: 1ltr packet Milk, Sugar, Fruits (Apple, mango, grapes etc), custard 2 tsp Take your moms help to prepare the custard. Enjoy the custard with your Dad and have fun!!



LETS EXERCISE DO YOGA: 21ST JUNE INTERNATIONAL YOGA DAY

• COBRA POSE: Lie down on the yoga mat on the tummy, with hands near chest. Push upwards into a



backbend with a arched back

• CAT POSE: Get down on hands and knees. Reach spine towards ceiling as high as possible, so that the back is arched like a cat.



• BUTTERFLY POSE Sit on the ground and join the soles of the feet and spread the knees. Hold your feet with

hands and move the legs up and



down like a butterfly

VOCABULARY AND CONVERSATION:

- Picture reading
- Phonic sounds
- Encouraging your child to converse in English
- Use of words
- Good Morning, Good Afternoon, Good Evening,
 Good Night & Golden words Sorry, Thank You,
 Please, May I
- Learn lines on "Myself"
 - 1. My name is _____
 - 2. I study in class
 - 3. I am____years old.
 - 4. My father's name is Mr.
 - 5. My mother's name is Mrs._____
 - 6. My favorite fruit is ______



Learn lines on "Myself"

- 1. My name is _____
- 2. I study in _____
- 3. I am____years old.
- 4. My father's name is Mr. _____
- 5. My mother's name is Mrs.____
- 6. My favorite fruit is _____
- 7. I like to play _____
- 8. My school name is DAV Public School, Bawana Delhi.

Help your child to be more independent by allowing him/her to do the following:

- Buttoning and unbuttoning the shirt
- Learning to wear shoes and socks
- Laying the table
- Arranging the toys
- Clearing the working area after completing the activity.
- Watering the plants
- Folding napkins or towels







You Tube links for videos of rhymes and healthy habits

https://www.youtube.com/watch?v=ywPOwXaABiQ https://www.youtube.com/watch?v=pHSTnb624IQ

You Tube links for:

Revision of Phonic Song

https://www.youtube.com/watch?v=hq3yfQnllfQ&t=60s

Hindi Vyanjan Song

https://youtu.be/514kFigpsWM?si=nQYuYHzm3csEoRWq

Number Song

https://www.youtube.com/watch?v=Yt8GFgxIITs

https://youtu.be/JbUZBJoJhTg?si=HdLtzLZwqHSum

NQU

ENGLISH

000	— o o o —	00		o o o -	00
Î I					
Name					
MY A	AlPha	bC+ -	Upp	er c	ase
· · · · · · · · · · · · · · · · · · ·	T-; T-; L-'	/ /		 	
°			\		
		<u> </u>		1	
		 	\\\\\\\\\\\\\\\\\\\\\\\\\\\\\\\\\\\\\\	\\\\\\\\\\\\\\\\\\\\\\\\\\\\\\\\\\\\\\	X
	<u>/</u> -				
, , , , , , , , , , , , , , , , , , , ,	_ 000 _	0 0	· o — — —	000_	00

ENGLISH

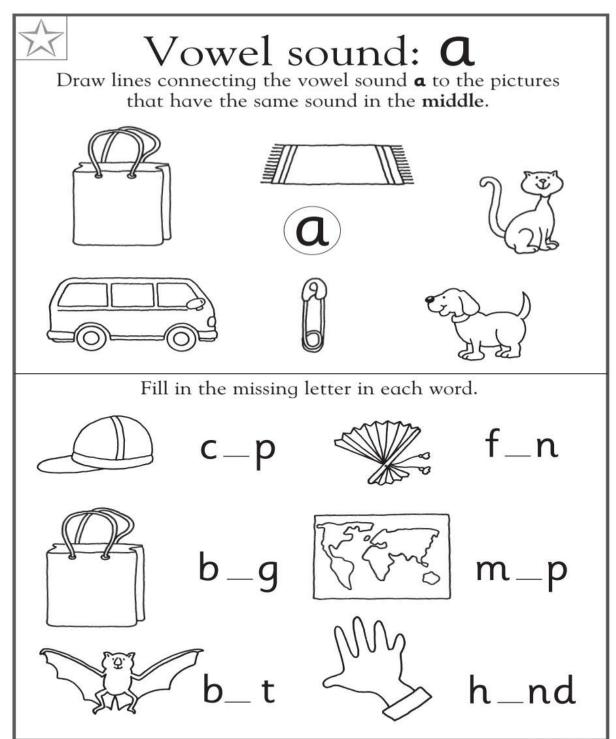
00	- o o o -	o	00 — — —	000 -	•
	-				
Name					
MY A	AlPha	bC+	- LOW	er c	ase
				(-)	
		- - - -	-	K	T 1 T 1
			<u> </u>		
			17		
			<u> </u>		
S	<u>-i-</u>		<u> </u>		X
''	2				
	_ 000 _		00 — — —	000_	0

ENGLISH

000 000	Name		r Ma+ch	
1 I	Match the upp		to the lower case	letters.
I I	А	t	В	Z
0 0 0	Т	р	Y	У
1	P	W	N	d ¦
I	Q	a	Q	b
0 0 0	M	q	Z	n
ı				
İ	С	е	F	j į
1	E	r	I	h
0 0 0	G	C	K	i
1	R	d	Н	f
	D	g	J	k
00	0 0	00 0	000 00	

ENGLISH

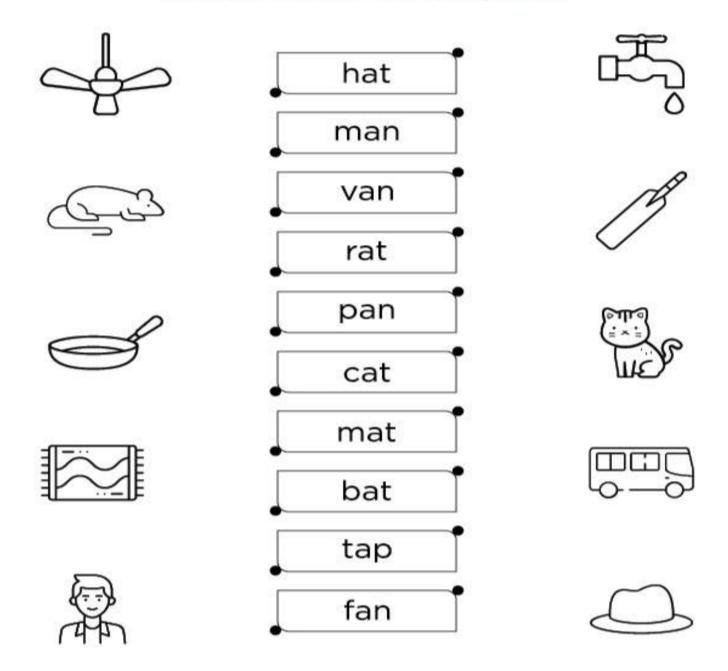
NAME-____



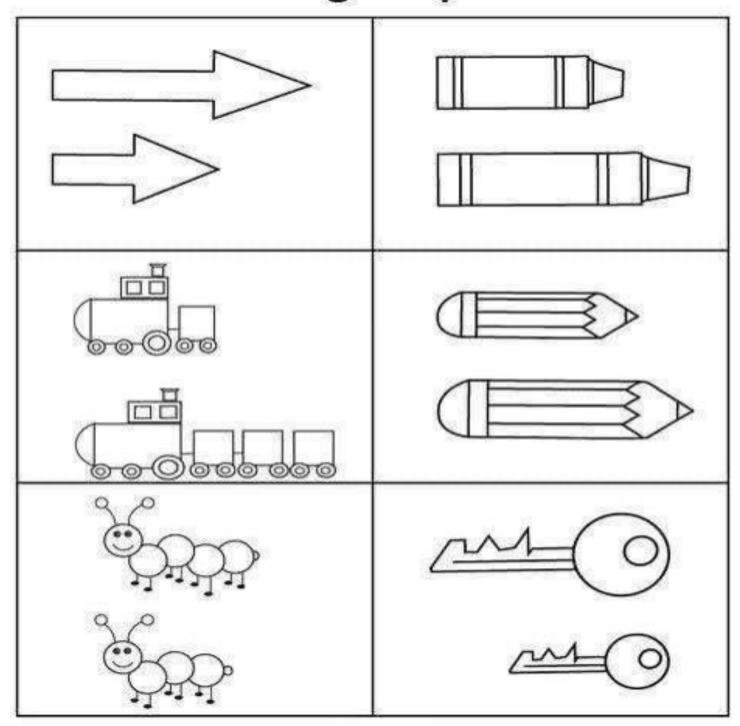
ENGLISH

NAME-_____

Match the word with the picture



Color the longest picture.




MATH

Name:	Date:	

BIG AND SMALL


Directions: Colour according to the tag.

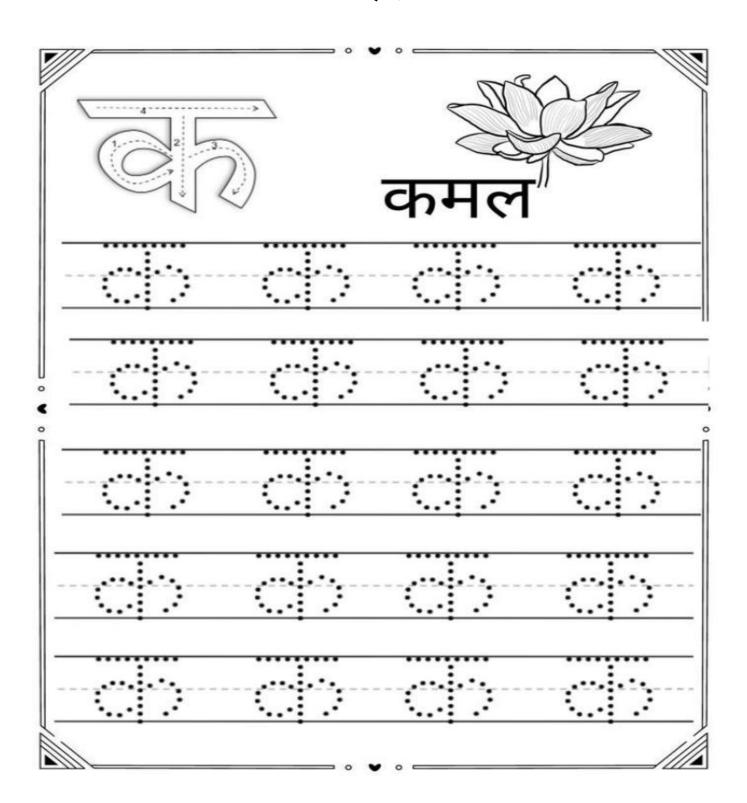


MATH

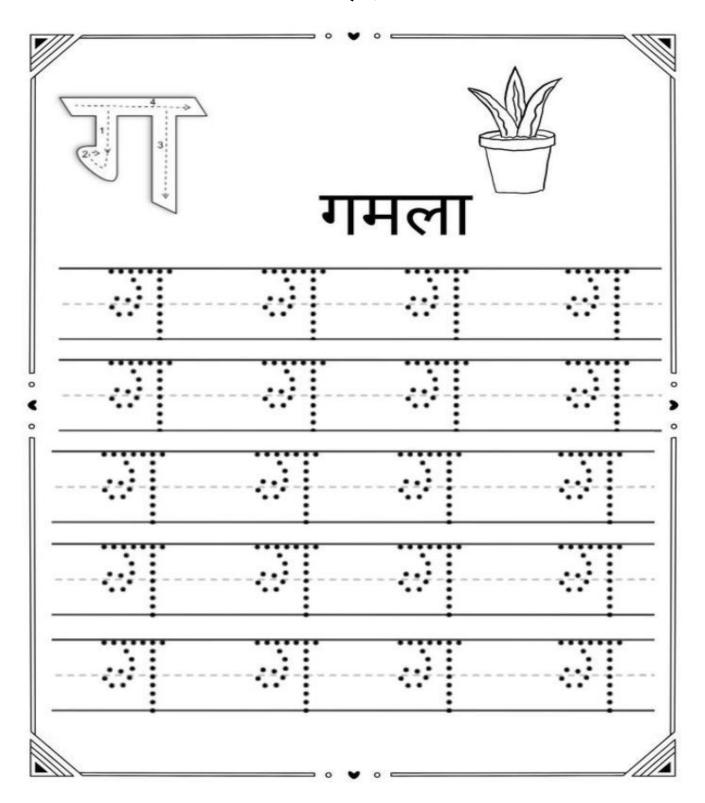
Crada	
Grade:	
	Grade :

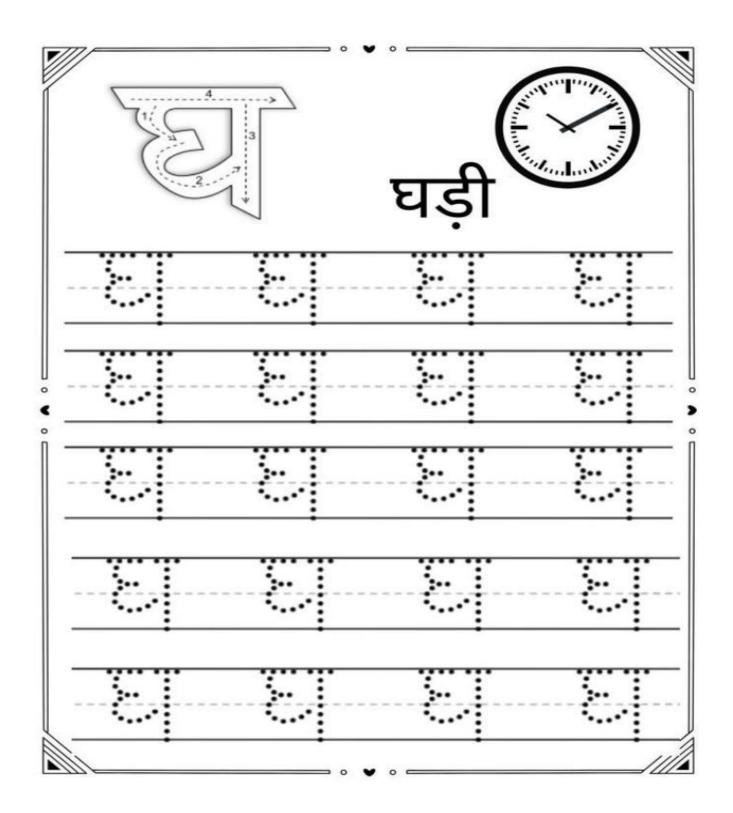
Tall and short Color the tallest picture

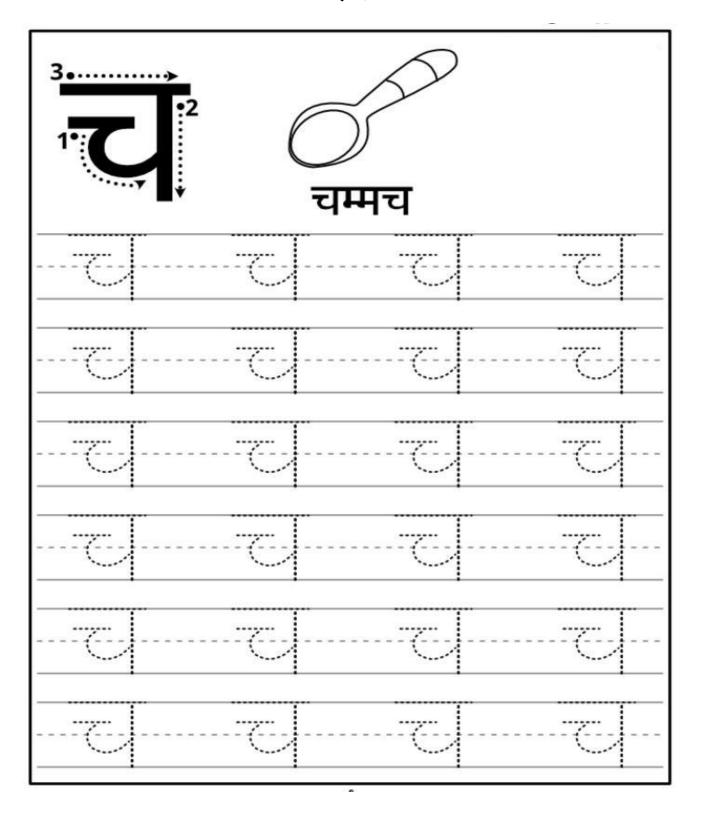









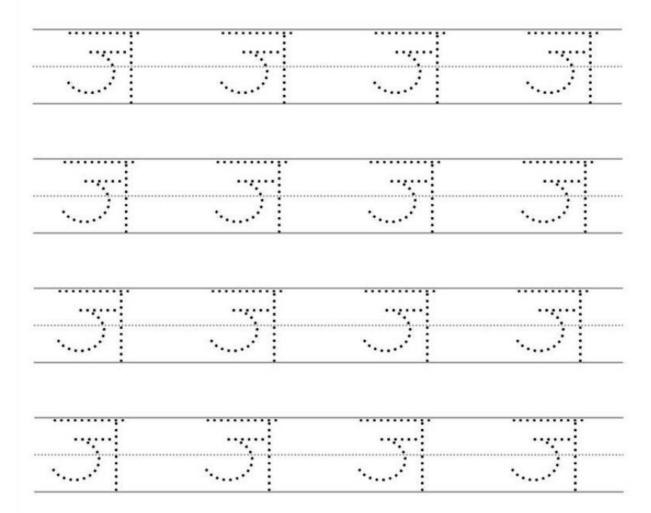


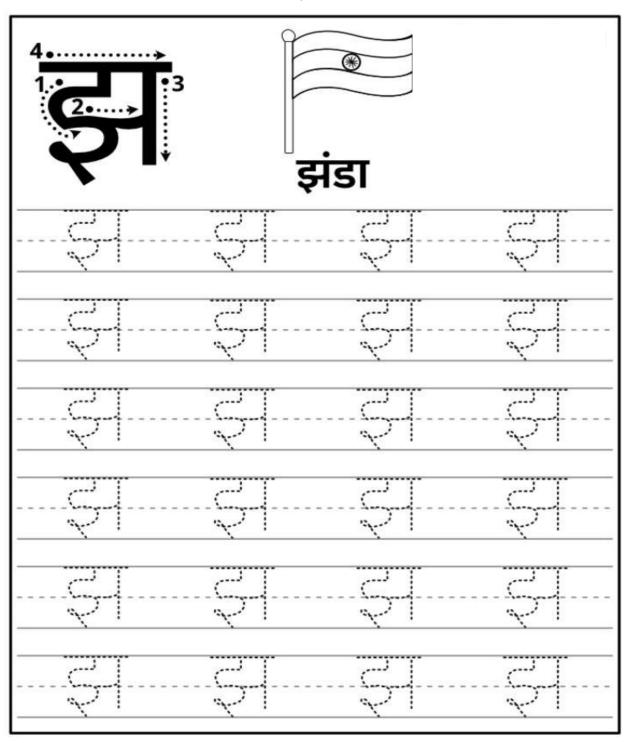






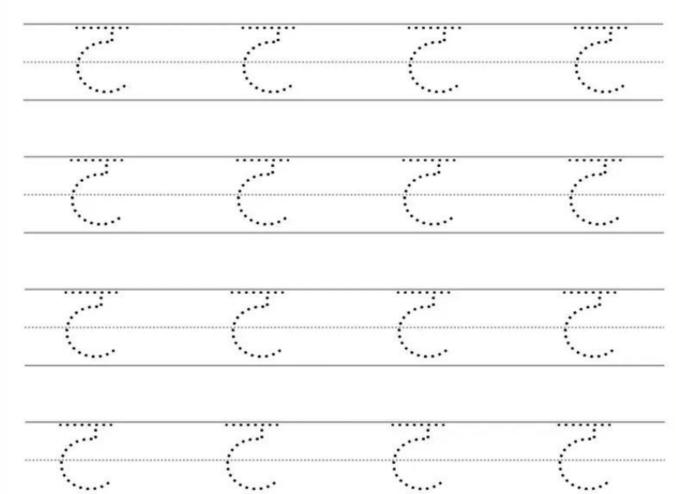


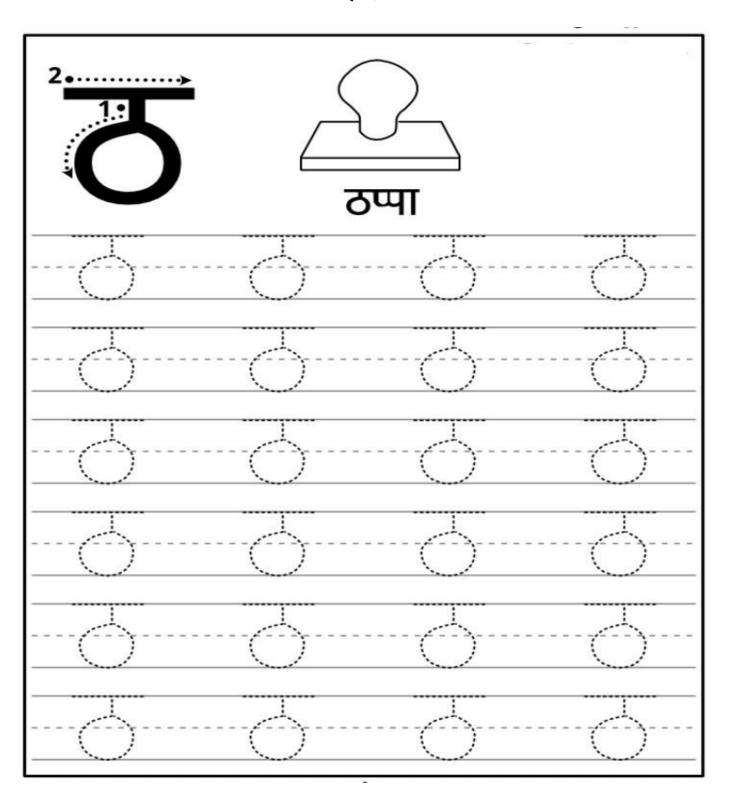





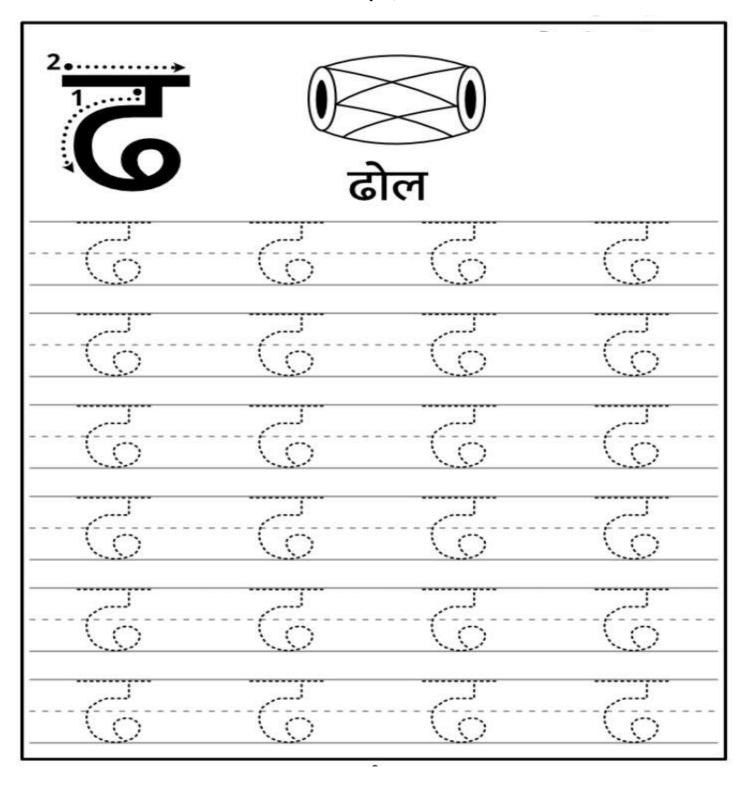












Α

A pear

A pear is

A pear is yellow.



Α

A tomato

A tomato is

A tomato is red.



The

The frog

The frog can

The frog can see

The frog can see the

The frog can see the dog.





Nat

Nat sees

Nat sees the

Nat sees the ducks.





1

I have

I have a

I have a book.



١

I have

I have a

I have a toy car.



The

The cat

The cat ran

The cat ran at

The cat ran at the

The cat ran at the rat.




The lad

The lad has

The lad has a

The lad has a fat

The lad has a fat dog.




The

The elephant

The elephant is

The elephant is big.



The

The ant

The ant is

The ant is small.



My

My bird

My bird can

My bird can sing.



This

This is

This is a

This is a fat

This is a fat hen.



All work without play made jack a dull boy, it's your time to go and play. Have a relaxing and playful summer.